

FOR LEASE HIGH QUALITY INDUSTRIAL SPACES 879 S PROGRESS DR MEDINA, OH 44256



LEASE RATE: \$4.25 - 11/SF + \$1.10/SF CAM

Property Highlights

Available Spaces:	3
Suite D:	8,325 SF
Suite E:	8,325 SF
Suite K:	16,711 SF
Lot Size:	6.15 Acres
Year Built:	1995

Building Size: 98,887 SF

Zoning: I-1

Market: Greater Medina

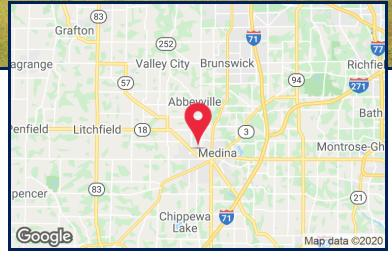
Power: 100 AMP, 227/480

VOLT, 3 PHASE

Ceiling Clear Height: 22'

Drive-in Doors: 12' x 14'

Dock Doors: 8' x 9' - 4"



LISTING AGENT

MORGAN FAUNCE Morgan@GerspacherGroup.com

330.722.5002


GERSPACHER REAL ESTATE GROUP

5164 Normandy Park Drive, Suite 285 Medina, OH 44256 P: (330) 722-5002 | F: (330) 723-6330



FOR LEASE HIGH QUALITY INDUSTRIAL SPACES 879 S PROGRESS DR MEDINA, OH 44256





PROPERTY OVERVIEW

Suite D - 7,600 SF warehouse + 725 SF office. Suite E - 7,600 SF warehouse + 725 SF office. Suite K - 16,711 SF warehouse. Suites D and E can be combined. Total of 33,361 SF.

LOCATION OVERVIEW

Located just west of Medina's historic square, in the Progress Drive Industrial Park.

DEMOGRAPHICS	1 MILE	3 MILES	5 MILES
Total Households	1,655	12,814	22,541
Total Population	3,888	33,013	58,672
Average HH Income	\$55,651	\$71,776	\$79,065



FOR LEASE HIGH QUALITY INDUSTRIAL SPACES 879 S PROGRESS DR MEDINA, OH 44256

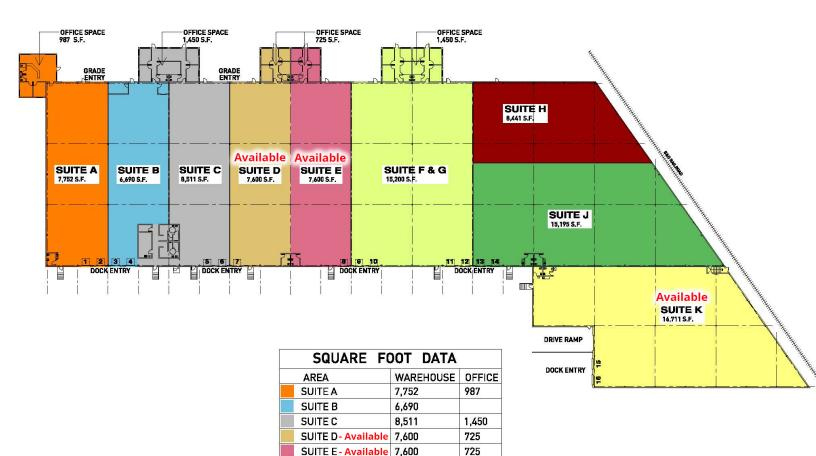








Progress Building



15,200

8,441

15,195

1,450

SUITE F&G

SUITE K - Available 16,711

SUITE H

SUITE J